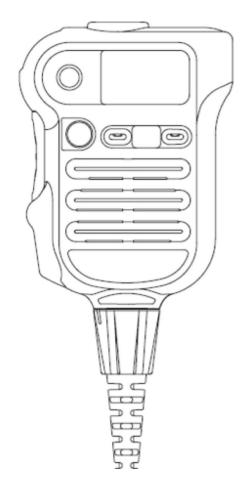
# BEST PRACTICES FOR XE RSM








# FOR THE BEST PERFORMANCE IN EXTREME ENVIRONMENTS, ALWAYS FOLLOW 3 SIMPLE RULES.

### ALWAYS WEAR ORANGE BUTTON UP FOR BEST WATER DRAINAGE





## ALWAYS TALK CLOSEST MIC FOR BEST VOICE QUALITY









1-2 inches

## 3 ALWAYS SHAKE TO CLEAR WATER AND THEN TALK



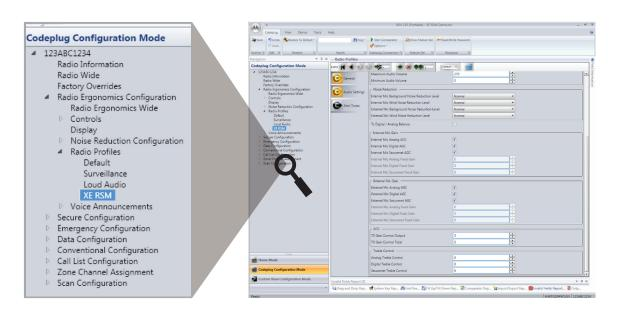


Two or three brisk vertical shakes will cause water to drain faster.





## RADIO PROFILE CONFIGURATION ENHANCEMENT



Improve communication intelligibility with two APX Radio Profile Audio Setting CPS (Customer Programming Software) changes.

#### 1. Enable TRANSMIT External Mic AGC to optimize XE RSM microphone signal level.



Set 'TX Gain Control Output' to 0, 'TX Gain Control Total' to 6.

#### 2. Boost RECEIVE Treble Frequency to add crispness to speaker signal for better intelligibility.



Set 'Treble Control' to 6





Motorola Solutions, Inc. 1301 East Algonquin Road, Schaumburg, Illinois 60196, U.S.A. 800-367-2346

motorolasolutions.com

MOTOROLA, MOTO, MOTOROLA SOLUTIONS and the Stylized M Logo are trademarks or registered trademarks of Motorola Trademark Holdings, LLC and are used under license. All other trademarks are the property of their respective owners. © 2013 Motorola Solutions, Inc. All rights reserved.

